
MONDOLUX

RoHS

LINEAR LED

Impact 7532 Recessed



Product Code ME11RE

Technical Description

Ignite your Impact

- The Impact 7532 Recessed Linear LED and Extrusion is a perfect addition to modern architectural designs
 Its shallow profile with wide illuminating surface, delivers efficient illumination ideal for commercial settings
 The recessed design creates a clean and seamless look that can add a contemporary touch to any space
 RGBW available upon request
 For customised versions of this product, please <u>contact us</u>

Electrical Specifications

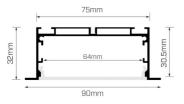
System Power	30W
Input Voltage	240V
Control Type	ON/OFF, 0-10V, DALI, Casambi
Photometric Info	
Luminaire Lumens	2900lm, 2945lm
CRI	CRI90
сст	3000K, 4000K, Tunable White(2700K-6500K)
Beam Angle	100°
Lumen Maintenance	>81, 000hrs (L70 B30)
MacAdam Step	3 Step

Physical Characteristics

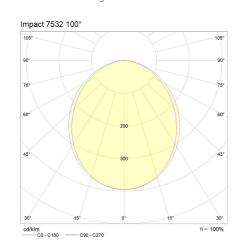
Installation Method	Fixed Recessed
Trim Finish	White, Black, Silver
IP Rating / IK Rating	IP20
Weight	1Kgs
Fitting Material	Aluminium

CE

&



Polar Distribution Diagrams





Impact 7532 Recessed

LINEAR LED

Product Accessories

ltem	Code	Description
	MAE11EC3	Mondolux Accessories Extrusion End Cap Closed Impact 7532 Recessed Silver
8	MAE11EC1	Mondolux Accessories Extrusion End Cap Closed Impact 7532 Recessed White
.	MAE11EC2	Mondolux Accessories Extrusion End Cap Closed Impact 7532 Recessed Black
	MAE11SC3	Mondolux Accessories Extrusion Spring Clip Impact 7532 / Impact 5032 Recessed Silver (One side only) (INCLUDES 2x M4 Screws)
	MAE00SU3	Mondolux Accessories Extrusion Suspension Impact 2525/ 3535/ 3875/ 5032/ 5075/ 7532/ 7578/ 5075 Up/Down 3000mm (3M) Suspended Silver
	MAE11DIO	Mondolux Accessories Extrusion Diffuser Impact 7532/ Impact 7578 Opal 1000mm x W75mm